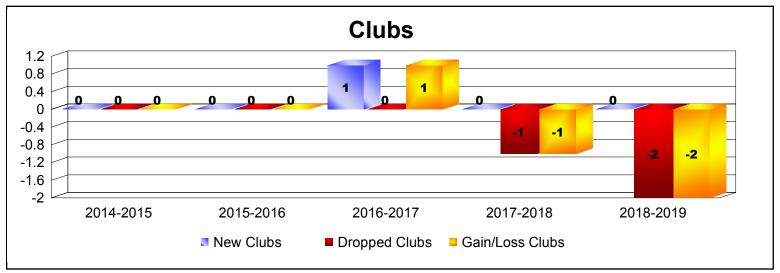
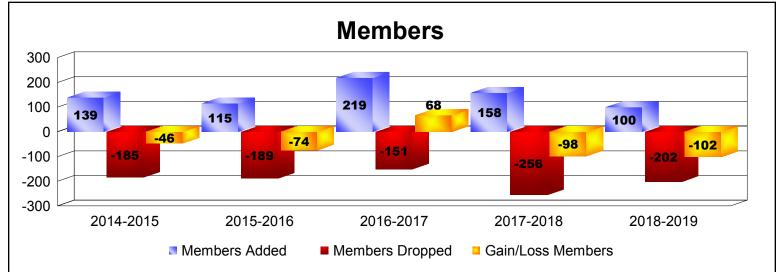
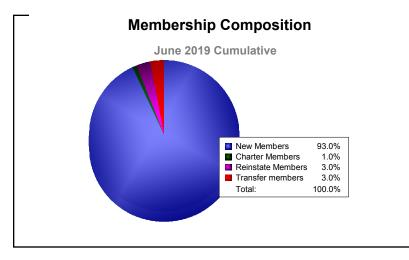
District 12 S

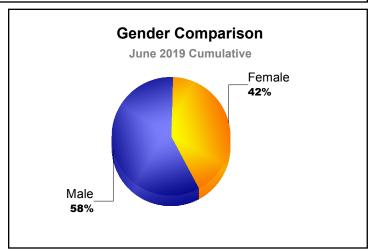
As of June 2019 Cumulative

Year	New Clubs	Dropped Clubs	Gain/ Loss Clubs	New Members	Charter Members	Reinstate Members	Transfer Members	Total Member Added	Total Members Dropped	Gain/ Loss Members
2014-2015	0	0	0	122	0	6	11	139	-185	-46
2015-2016	0	0	0	106	5	2	2	115	-189	-74
2016-2017	1	0	1	183	27	4	5	219	-151	68
2017-2018	0	-1	-1	136	3	11	8	158	-256	-98
2018-2019	0	-2	-2	93	1	3	3	100	-202	-102
Average	0	-1	0	128	7	5	6	146	-197	-50









MBR0065 Page 1 of 1 10/3/2019 3:06:51PM